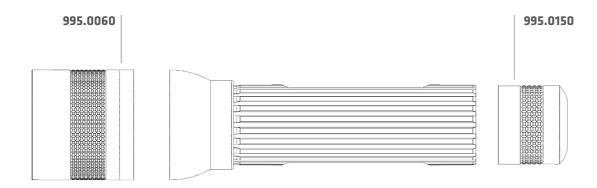
ACCESSORIES

PRODUCT	DESCRIPTION	PARTNUMBER	WEIGHT	SINGLE BOX SIZE	EAN CODE
Open Control of Contro	Battery: Li-lon cell 16600 (1'100 mAh - Q2xr)	951.024	30 g	L: 17.0 cm, W: 11.0 cm, H: 4.5 cm	5704049909199
0	Color filter Set B/R/Y/G with adapter (for Q2/Q3/V3)	950.014	24 g	L: 7.0 cm, W: 6.5 cm, H: 3.5 cm	5704049901230

SPAREPARTS

PRODUCT	DESCRIPTION	PARTNUMBER	EAN CODE
	Switch complete for SUPRABEAM Q2xr	995.0150	5704049909182
	Replacement Lense for Q2xr, complete	995.0060	5704049901353

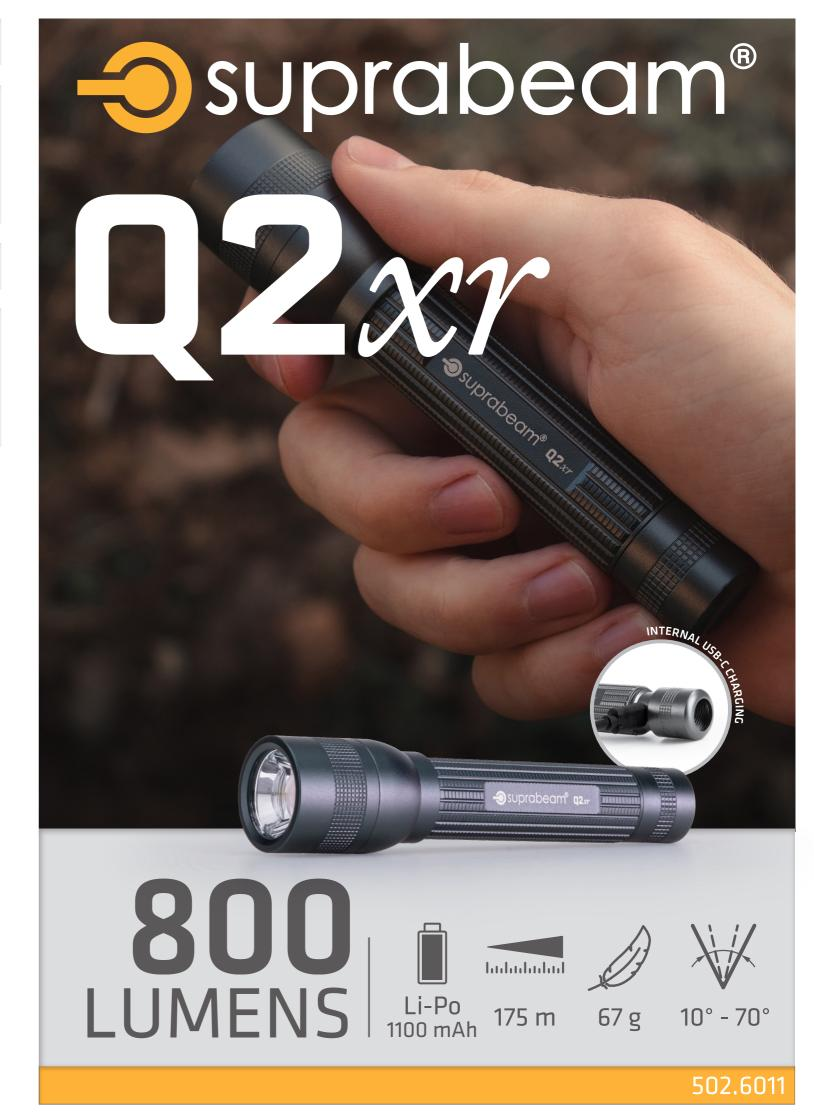


Distributor's Stamp:

Suprabeam is manufactured by the Steiner Group and distributed worldwide by:

Steiner A/S Dyssen 3 DK-8200 Aarhus N, Denmark

Phone: +45 87 525 212 **www.suprabeam.com** info@suprabeam.com



KEY FEATURES / UNIQUE SELLING POINTS (USP)



PROTECTED INTERNAL **USB-C CHARGING**

Compatible with USB-C. This enables you to charge everywhere, either with our 5V/2A adapter, through your computer or with a car charger. Charge up to 80% in only 1h 45min. The USB-C Port is protected by a high speed twist cover.



SLIDING HYPERFOCUS™

Focus from wide floodlight to narrow spot light. With the sliding Hyperfocus™ optical system it is easy to get the correct light output with a minimum loss of light. Just slide the head of the torch for the correct light setting and you are good to go.



HIGH POWER LI-PO BATTERY

With the high power 1100 mAh Li-Po battery you get more than 50% higher capacity than a comparable standard AA Li-Ion battery.



DIMMING + MEMORY

The new electronic task switch combined with our new dimming control, offers simple and stepless power adjustment from 250 down to 6 lumens. It memorizes the last used light output and with one single click it activates maximum power again.



ERGONOMIC TASK SWITCH

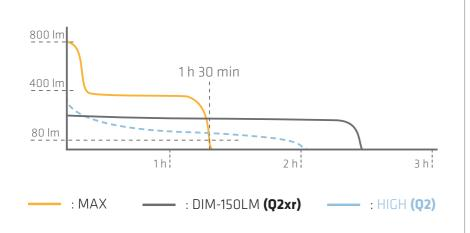
The tactile ergonomic task switch is easy to operate and gives you a tactile feedback. The electronic task switch with solid silicone cover is specially designed to have a long lifetime.



DC CONVERTER TECHNOLGY

Suprabeam Q2xr is equipped with our extremely efficient DC converter technology, reducing heat development from the LED and decreasing energy consumption. This cutting edge technology results in remarkably longer runtimes and higher light output.

LIGHT CURVE AND RUNTIMES





WHAT'S IN THE BOX

TORCH

BATTERY





USB-C CABLE



MANUAL

DIMENSIONS



www.suprabeam.com

PACKAGING



PACKAGING

Customs Tariff Number:	8513 1000
Packaging:	Recyclable Cardboard Packaging
Single Box Content / Size / Weight:	1 pcs, height/width/depth: 17.5 x 6 x 3 cm / 140 g
Master Box Content / Size / Weight:	36 pcs, height/width/depth: 20 x 20 x 37.5 cm / 5.5 kg
Part. No.:	502.601
EAN-CODE:	5704049909151

SPECIFICATIONS

LED / Focus Configuration:	1 CREE Power Chip / Sliding Hyperfocus™
Case Material / Surface Treatment:	Prime Aluminium quality 6061, anodized
Case Color:	Anthracite Dark Grey
Switch at Rear:	Electronic Switch with Solid Silicone Buttor
Dimensions:	L: 118 mm, ø: 26 mm
Weight incl. Battery:	67 <u>s</u>
Ingress Protection Rating:	Splash Waterproof IPx4
Temperature (Operation):	-20°C to +50°l

ELECTRONICS

Built in Controller:	Yes, DIM and STEP mode
Standard Power Source:	1 x Li-Po (1100 mAh)
Charging Time:	80% = 1 h 45 min, 100% = 2 h 40 min
Beam / Distance:	Variable from Spot to Floodlight / 175 Meters
Luminous Flux:	Max: 800 lm / Dim: 250-6 lm
Lighting Time:	Max: 1 h 30 min / Low dim: 120 h
Accessories Included:	USB-C-Cable
Charging Temperature:	-0°C to +45°C