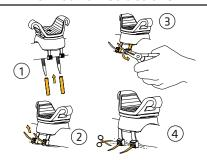
Bike Mount instructions



Adjusting angle







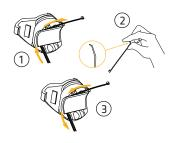


Loosen screws

Adjust angle

Tighten screws

Changing the zip tie



Adjusting angle 90°



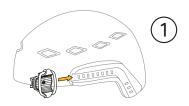




Fast rail Mount instructions

Adjusting angle











Loosen screws

Adjust angle

Tighten screws

Adjusting angle 90°











PALAineria? NourheaA 00.58-3/D ⋅ E naszyD ST S2 S2 S2 P+ :anorlq ST S2 S2 S2 P+ :xed COmbandard: Combandard Softini :theirool.

> This manual may contain typographical errors. Data and information are subject to change without notice



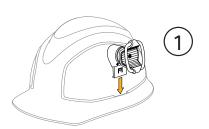
Other accessories



Carcharger



Helmet Mount instructions



Adjusting angle









Pull the mount

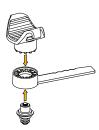
Adjust angle

Replace mount

Mounting Ear protection adapter







*Adapter not included