Distributor's Stamp:

Suprabeam is manufactured by the Steiner Group and distributed worldwide by:

Steiner A/S Dyssen 3 DK-8200 Aarhus N, Denmark

Phone: +45 87 525 212 www.suprabeam.com info@suprabeam.com





120

LUMENS



50 g



511.2005

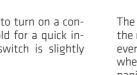
KEY FEATURES / UNIQUE SELLING POINTS (USP)

PACKAGING



TURN AND TOUCH SWITCH

The switch allows the user to turn on a constant light or touch and hold for a quick inspection light, when the switch is slightly turned.





RUGGED DESIGN

The E1 is built for your essential needs and the rugged design makes it durable in almost every situation. Take the E1 with you everywhere and trust it to be your durable companion.



WATERPROOF - IPX8

The E1 is rated IPX8, which means it is waterproof down to 1 meter. Use the E1 in all weather conditions without being concerned about your light.



PACKAGING

| Customs Tariff Number: | |
|-------------------------------------|--|
| Packaging: | |
| Single Box Content / Size / Weight: | |
| Master Box Content / Size / Weight: | |
| Part. No.: | |
| EAN-CODE: | |

SPECIFICATIONS

| LED / Focus Configuration: | |
|------------------------------------|--|
| Case Material / Surface Treatment: | |
| Case Color: | |
| Switch at Rear: | |
| Dimensions: | |
| Weight incl. Battery: | |
| Ingress Protection Rating: | |
| Temperature (Operation): | |
| | |

ELECTRONICS

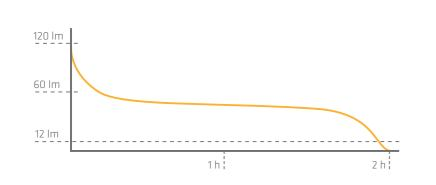
| Built in Controller: | |
|-------------------------------------|--|
| Standard Power Source: | |
| Compatible with Rechargeable Cells: | |
| Beam / Distance: | |
| Luminous Flux: | |
| Lighting Time: | |
| Accessories Included: | |

EP

ATTACHMENT CLIP

With the E1 attachment clip and the convenient size the E1 is perfect for carrying in your pocket. The attachment clip secures the E1 in your pocket and makes it easy to reach with a quick grasp.

LIGHT CURVE AND RUNTIMES






WHAT'S IN THE BOX



MANUAL







8513 1000

PET Packaging

1 pcs, height/width/depth, 17.8 x 5.5 x 2.1 cm / 62 g

20 pcs, 29 x 19.7 x 18.6 / 1.75 kg

511.1005

5704049905603

1 CREE Power Chip / Fixed 20° Spot

Prime Aluminium quality 6061, anodized

Black

Turn/Touch-Switch At Rear

L: 127 mm, ø: 15 mm

50 g

Waterproof (down to 1m) IPx8

-20°C to +50°C

Yes

2 x AAA Alkaline

Yes, with AAA NiMh 1.2V

Fixed Spot / 60 Meters

120 lm

2 h

Attachment Clip